

Financial Reporting & Data Analysis

FE Account Managers



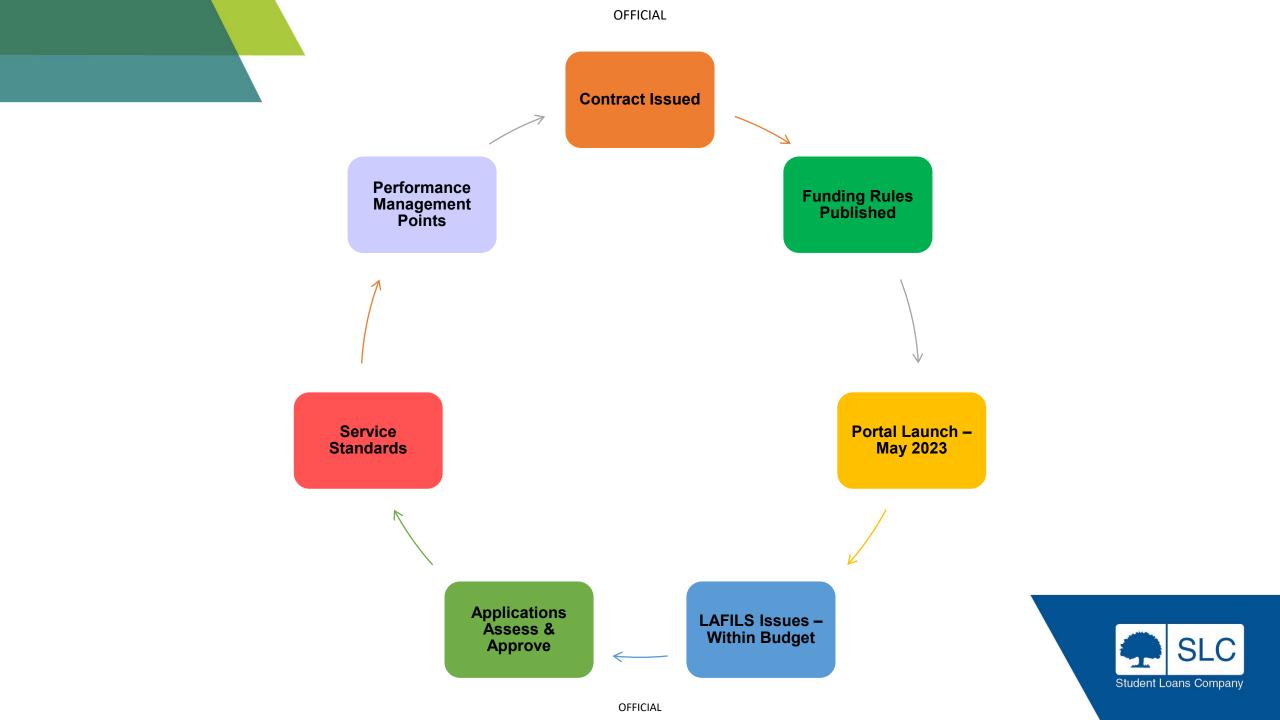
Content

- 1 The Academic Cycle
- 2 Financial Reports and their Functionality
- 3 Growth and how to monitor your funding allocation




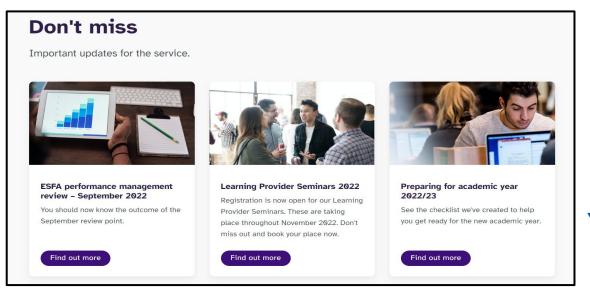


The Academic Cycle



Regular Information Updates







OFFICIAL



Financial Reports and their Functionality

Reports Available

Financials Home	Loan Position Report Remittance	e Report Loan Facility Details	Payment Instalment Report 🔻	Sign out
	u to view financial reports for your o 0 100 0643 or use the guidance mate			•
the operations netpuesk on 0500	100 0043 of use the guidance mate	nat which can be found at <u>mep.</u>	Tripservices.sic.co.uk/_	HELP



Remittance Report

Remittance Report Summary

Scheduled Payment Date	Actual Payment Date	Payment Status	Positive Payments	Negative Payments	Payment Amount	Recovery Amount	Payment To Bank	Export
9/10/2022	<u>19/10/2022</u>	Paid	£17,317.44	-£137.27	£17,180.17	0	£17,180.17	
21/09/2022	21/09/2022	Paid	£2,168.46	£0.00	£2,168.46	0	£2,168.46	
7/08/2022	17/08/2022	Paid	£2,882.00	£0.00	£2,882.00	0	62,882.00	
20/07/2022	20/07/2022	Paid	£6,751.50	£0.00	£6,751.50	0	£6,751.50	
5/06/2022	15/06/2022	Paid	£12,775.08	£0.00	£12,775.08		£12,775.08	
8/05/2022	<u>18/05/2022</u>	Paid	£11,373.76	-£224.58	£11,149,18	0	£11,149.18	
.0/04/2022	20/04/2022	Paid	£12,302.87	-£137.27	L12,165.60	0	£12,165.60	
6/03/2022	16/03/2022	Paid	£12,217.46	£0.00	£12,217.46	0	£12,217.46	
6/02/2022	16/02/2022	Paid	£13,238.28	L1,273.65	£11,964.63	0	£11,964.63	
9/01/2022	19/01/2022	Paid	£12,244.18	£0.00	£12,244.18	0	£12,244.18	

Sign out



	Loan Facility History			×				
Loan Facility Details	Academic Year 21/22							
	Loan Facility Amount	Effective From	Effective To					
Academic Year	324850	07/12/2021	08/03/2022					
21/22 🗸	296193	21/05/2021	07/12/2021					

Display Details

Please note that the details returned on this report will be correct as at the close of business last night.

	Academic Year 21/22											
	Details	Message										
Contract End Date	31/07/2023											
Loan Facility Start Date	01/08/2021											
Loan Facility End Date	31/07/2022											
Loan Facility Allocation Amount	£366,842.00											
Loan Facility Amount Used	£319,494.89											
Loan Facility Percentage Used	87.09%	80% or more of the loan facility has currently been used.										
Loan Facility Amount Remaining	£47,347.11											
View History												





Loan Facility Details

Loan Facility Percentage Used	Message on LP Portal	Email Generated
80%	\checkmark	×
90%	×	\checkmark
100%	\checkmark	\checkmark

GOV.UK We cannot approve your application for an Advanced Learner Loan. Based on the information you've given us, you're not eligible because:

- Your college or training organisation does not currently have funding available
- You should contact them for further information



Payment Instalment Report ▼ Academic Year View UI Learning Aim Start Year View

Payment Instalment Report

Approved for Payment

		Aug 2022	Sep 2022	Oct 2022	Nov 2022	Dec 2022	lan 2022	Feb 2023	Mar 2023	Apr 2023	May 2023	Jun 2023	Jul 2023	Year To Date
Paid	Paid	£7,962.75	£10.900.JZ	£86,764.82	£82,253.16	£0.00	£0.00	£0.00	£0.00	£0.00	£0.00	£0.00	£0.00	£187,980.25
Scheduled with	Ready for Payment	£0.00	£274.73	<u>£1,875.32</u>	£1,388.32	£51,874.42	£50,462.24	£0.00	£0.00	£0.00	£0.00	£0.09	£0.00	£105,875.03
Attendance Confirmed	Missing NINO	£0.00	<u>£880.50</u>	<u>£1,218.90</u>	<u>£880.50</u>	£880.50	£880.50	£0.00	£0.00	£0.00	£0.00	£0.00	£0.00	£4,740.90
	Attendance confirmation only required	£0.00	£1,353.60	<u>£2,166.04</u>	£2,876.11	£3,053.24	£3,512.96	£61,303.10	£61,480.25	£61,480.19	£60,604.24	£60,604.37	£17,344.57	£335,778.67
Scheduled Awaiting	Missing NINO	£0.00	£0.00	£0.00	£0.00	£0.00	£0.00	<u>£1,218.90</u>	£1,218.90	£1,218.90	£1,218.90	£1,218.90	<u>£338.40</u>	£6,402.90
Attendance Confirmation	Missing ULN	£0.00	£676.80	£1,015.20	£1,150.37	£1,150.37	£1,150.37	£1,150.37	£1,150.37	£1,150.35	£1,015.20	£1,015.20	£338.40	£10,563.00
	Missing NINO and ULN	£0.00	£831.22	£831.22	£1,202.89	£1,202.89	£1,202.89	£1,202.89	£1,202.89	£1,202.89	£1,202.89	£1,202.89	£864.44	12,150.00
Approved	Awaiting Signature	£0.00	£0.00	£0.00	£0.00	£0.00	£0.00	£0.00	£0.00	£0.00	£0.00	£0.00	£0.00	£0.00
Total		£7,942.75	£15,016.37	£93,871.50	£89,751.35	£58,161.42	£57,208.96	£64,875.26	£65,052.41	£65,052.33	£64,041.23	204,041.36	£18,885.81	£663,920.75
Offset														£0.00
Facility														£1,842,321.00
Percentage Usage of Facility														35 .9 49



Academic Year View

Payment Instalment Report 🔻

Payment Instalment Report

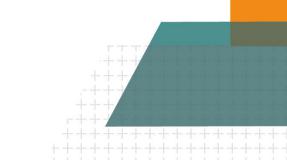
		Aug 2022	Sep 2022	Oct 2022	Nov 2022	Dec 2022	Jan 2023	Feb 2023	Mar 2023	Apr 2023	May 2023	Jun 2023	Jul 2023	Year To Da
aid	Paid	£40,226.95	£23,406.29	£0.00	£0.00	£0.00	£0.00	£0.00	£0.00	£0.00	£0.00	£0.00	£0.00	£63,633.24
cheduled vith	Ready for Payment	£0.00	£0.00	£10,591.90	£0.00	£0.00	£0.00	£0.00	£0.00	£0.00	£0.00	£0.00	£0.00	£10,591.9
Attendance Confirmed	Missing NINO	£0.00	£0.00	£0.00	£0.00	£0.00	£0.00	£0.00	£0.00	£0.00	£0.00	£0.00	£0.00	£0.0
Scheduled	Attendance confirmation only required	<u>£1,015.87</u>	£30,014.90	£90,453.27	<u>£101,045.17</u>	£95,470.17	£95,470.14	£95,271.50	£95,271.50	£95,271.50	£95,271.50	£95,270.53	<u>£8,105.54</u>	£897,931.5
Awaiting Attendance	Missing NINO	£0.00	£857.09	£8,248.52	£8,248.52	£8,248.52	£8,248.52	£8,248.52	£8,248.52	£8,248.52	£8,248.52	£8,248.65	£767.09	£75,860.9
Confirmation	Missing ULN	£0.00	£0.00	£0.00	£0.00	£0.00	£0.00	£0.00	£0.00	£0.00	£0.00	£0.00	£0.00	£0.0
	Missing NINO and ULN	£0.00	£0.00	£0.00	£0.00	£0.00	£0.00	£0.00	£0.00	£0.00	£0.00	£0.00	£0.00	£0.0
Approved	Awaiting Signature	£0.00	£0.00	£0.00	£0.00	£0.00	£0.00	£0.00	£0.00	£0.00	£0.00	£0.00	£0.00	£0.0
Total		£41,242.82	£54,278.28	£109,293.69	£109,293.69	£103,718.69	£103,718.66	£103,520.02	£103,520.02	£103,520.02	£103,520.02	£103,519.18	£8,872.63	£1,048,017.7
Offset														£0.0
Facility														£2,186,833.0
Percentage Usage of Facility														46.26
			Not Appro	oved for Pay	ment									
Missing Evidence	Missing Evidence	£0.00	£3,286.32	£12,649.32	£12,649.32	£12,649.32	£12,649.32	£12,649.32	£12,649.32	£12,649.32	£12,649.32	£12,649.32	<u>£480.31</u>	£117,610.
ligibility htomplete	Missing Information	£0.00	£0.00	£0.00	£0.00	£0.00	£0.00	£0.00	£0.00	£0.00	£0.00	£0.00	£0.00	£0.0
Total		£0.00	£3,286.32	£12,649,32	£12,649.32	£12,649.32	£12,649.32	£12,649.32	£12,649.32	£12,649.32	£12,649.32	£12,649.32	£480.31	£117,010.



OFFICIAL



Growth process



OFFICIAL

ESFA Performance Management Points

- Growth/Reduction windows
- Thresholds for growth
- Compliance SLC & ESFA requirements
- Exceptions Cases





Performance Management Point





PMP1 closed Friday 16th September 2022 Snapshot of spend taken from portal + -× ÷

ESFA consider those providers > 75% by reviewing compliance Outcomes shared in October 2022 and new contracts issued for electronic signature. New facilities awarded to those LPs who have signed their contract variation. Funds available on 9th November.

